# Oncology Clinical Pathways Head and Neck Cancer

January 2024 - V2.2024







#### **Table of Contents**

Head and Neck Cancer Presumptive Conditions.	3
Oral Cavity T1-2, N0, M0	4
Oral Cavity T1-4, N1-3, M0 and T3-4, N0, M0.	5
Oral Cavity Recurrence.	6
Oropharynx HPV Positive or Negative T1-2, N0, M0.	7
Oropharynx HPV Positive or Negative T1-2, N1	8
Oropharynx HPV Positive or Negative T1-2, N2-3 and T3-4, N0-3	9
Hypopharynx T1-2, N0, M0.	10
Hypopharynx T1-4, N1-3 and T3-4, N0, M0.	11
Larynx Supraglottis T1-2, N0, M0	12
Larynx Supraglottis T1-4, N1-3 and T3-4, N0, M0	13
Larynx Glottis T1-2, N0, M0	14
Larynx Glottis T1-4, N1-3 and T3-4, N0, M0	15
Larynx Subglottis T1-2, N0, M0.	16
Larynx Subglottis T1-4, N1-3 and T3-4, N0, M0	17
Nasopharynx T1, N0, M0	18
Nasopharynx T0-1, N1, M0; T2, N0, M0; and T2, N1, M0	19
Nasopharynx T3-4, N0-3, M0	20
Nasopharynx Metastatic or Recurrent Disease	21
Local or Regional Recurrent Disease	22
Metastatic or Recurrent Disease.	23
<u>Unknown Primary</u>	
Molecular Testing Table.	25







## **Head and Neck Cancer – Presumptive Conditions**

VA automatically presumes that certain disabilities were caused by military service. This is because of the unique circumstances of a specific Veteran's military service. If a presumed condition is diagnosed in a Veteran within a certain group, they can be awarded disability compensation.

#### Gulf War and Post 9/11 Veterans

If the patient served on or after Sept. 11, 2001, in Afghanistan, Djibouti, Egypt, Jordan, Lebanon, Syria, Uzbekistan, or Yemen or if the patient served in the \*Southwest Asia theater of operations, or Somalia, on or after Aug. 2, 1990, specific conditions include:

- Head cancer of any type
- Neck cancer of any type

\* The Southwest Asia theater of operations refers to Iraq, Kuwait, Saudi Arabia, the neutral zone between Iraq and Saudi Arabia, Bahrain, Qatar, the United Arab Emirates, Oman, the Gulf of Aden, the Gulf of Oman, the Persian Gulf, the Arabian Sea, the Red Sea, and the airspace above these locations.

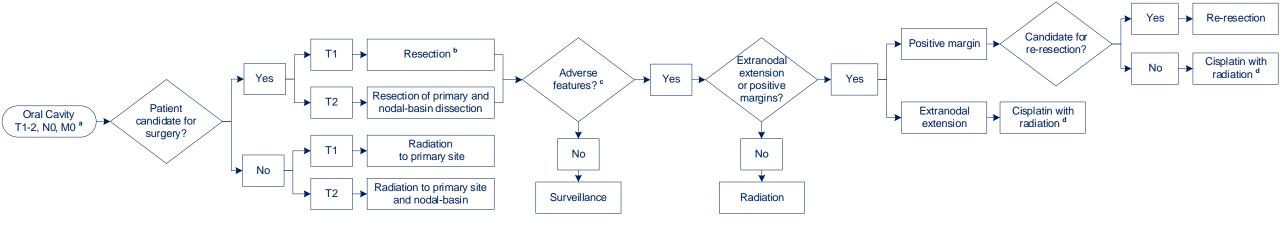
For more information, please visit <u>U.S. Department of Veterans Affairs - Presumptive Disability Benefits (va.gov)</u>







## Head and Neck Cancer - Oral Cavity T1-2, N0, M0



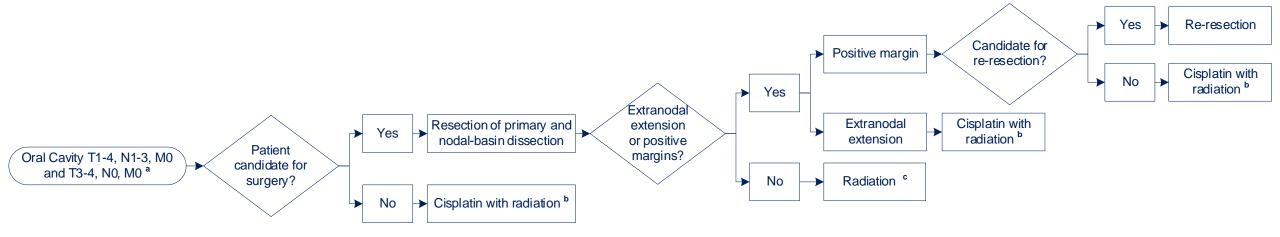
- <sup>a</sup> Evaluate Need for Support regarding tobacco use/smoking cessation, dental health, nutrition, audiology, speech/swallowing
- PResection consider neck dissection if depth of invasion is >3mm; always consider neck dissection with perineural or perivascular/vascular invasion
- <sup>c</sup> Adverse Features Include extranodal extension, positive margins, close margins, pT3 or pT4 primary, pN2 or pN3 nodal disease, nodal disease in levels IV or V, perineural invasion, perivascular/vascular invasion, or lymphatic invasion
- d Plan for Total Cisplatin dose ≥ 200 mg/m² (either as 100 mg/m² IV every 3 weeks for 3 cycles or 40 mg/m² IV weekly with concurrent radiation); candidates for high-dose cisplatin should be ECOG PS 0-1 with minimal comorbidities, as toxicities may be anticipated (i.e. nephrotoxicity, neutropenia, nausea/vomiting, etc.); if not cisplatin-eligible, prescribe carboplatin-fluorouracil or carboplatin-paclitaxel







#### Head and Neck Cancer - Oral Cavity T1-4, N1-3, M0 and T3-4, N0, M0







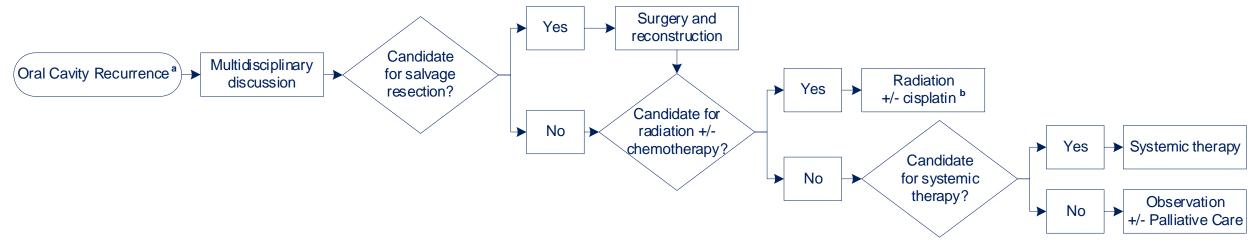


<sup>&</sup>lt;sup>a</sup> Evaluate Need for Support regarding tobacco use/smoking cessation, dental health, nutrition, audiology, speech/swallowing

<sup>&</sup>lt;sup>b</sup> Plan for Total Cisplatin dose ≥ 200 mg/m² (either as 100 mg/m² IV every 3 weeks for 3 cycles or 40 mg/m² IV weekly with concurrent radiation); candidates for high-dose cisplatin should be ECOG PS 0-1 with minimal comorbidities, as toxicities may be anticipated (i.e. nephrotoxicity, neutropenia, nausea/vomiting, etc.); if not cisplatin-eligible, prescribe carboplatin-fluorouracil or carboplatin-paclitaxel

<sup>&</sup>lt;sup>c</sup> Radiation forgo radiation for N1 disease with a single lymph node if the only adverse pathological feature

### **Head and Neck Cancer – Oral Cavity Recurrence**





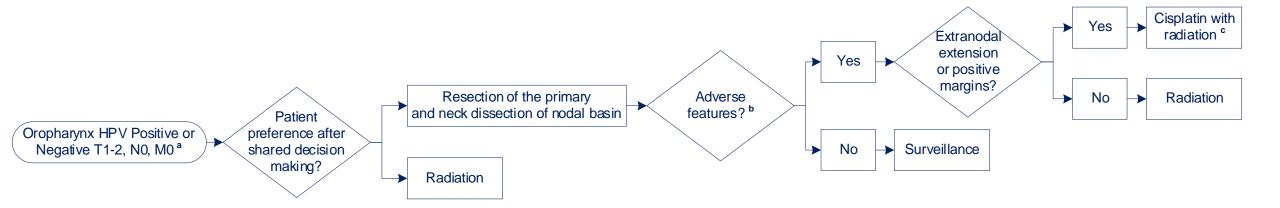




<sup>&</sup>lt;sup>a</sup> Evaluate Need for Support regarding tobacco use/smoking cessation, dental health, nutrition, audiology, speech/swallowing

b Plan for Total Cisplatin dose ≥ 200 mg/m² (either as 100 mg/m² IV every 3 weeks for 3 cycles or 40 mg/m² IV weekly with concurrent radiation); candidates for high-dose cisplatin should be ECOG PS 0-1 with minimal comorbidities, as toxicities may be anticipated (i.e. nephrotoxicity, neutropenia, nausea/vomiting, etc.); if not cisplatin-eligible, prescribe carboplatin-fluorouracil or carboplatin-paclitaxel

#### <u>Head and Neck Cancer – Oropharynx HPV Positive or Negative T1-2, N0, M0</u>



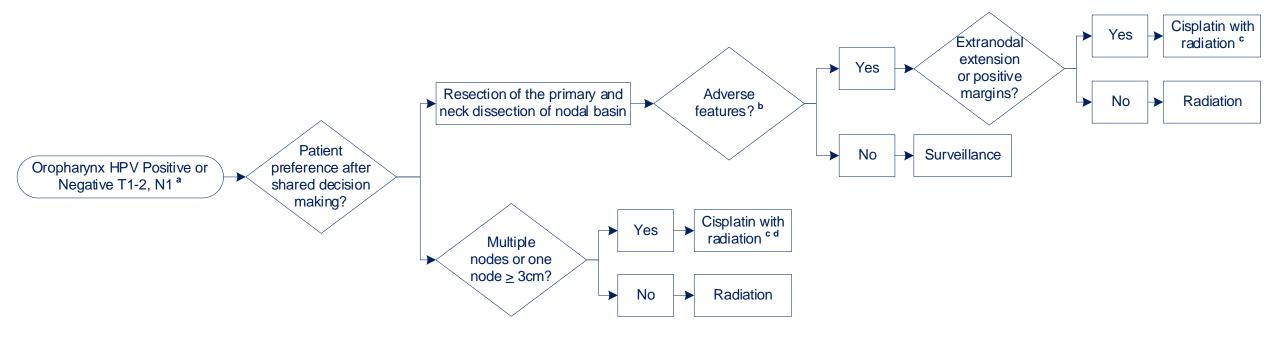
- <sup>a</sup> Pathway Takes Into Consideration the difference in staging between HPV negative and positive disease
- <sup>b</sup> Adverse Features Include extranodal extension, positive margins, close margins, pT3 or pT4 primary, pN2 or pN3 nodal disease, nodal disease in levels IV or V, perineural invasion, perivascular/vascular invasion, or lymphatic invasion
- <sup>c</sup> Plan for Total Cisplatin dose ≥ 200 mg/m² (either as 100 mg/m² IV every 3 weeks for 3 cycles or 40 mg/m² IV weekly with concurrent radiation); candidates for high-dose cisplatin should be ECOG PS 0-1 with minimal comorbidities, as toxicities may be anticipated (i.e. nephrotoxicity, neutropenia, nausea/vomiting, etc.); if not cisplatin-eligible, prescribe carboplatin-fluorouracil or carboplatin-paclitaxel







#### <u>Head and Neck Cancer – Oropharynx HPV Positive or Negative T1-2, N1</u>



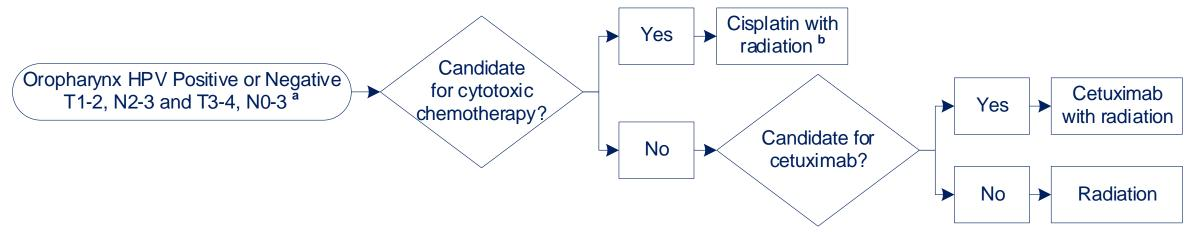
- <sup>a</sup> Pathway Takes Into Consideration the difference in staging between HPV negative and positive disease
- b Adverse Features Include extranodal extension, positive margins, close margins, pT3 or pT4 primary, pN2 or pN3 nodal disease, nodal disease in levels IV or V, perineural invasion, perivascular/vascular invasion, or lymphatic invasion
- <sup>c</sup> Plan for Total Cisplatin dose ≥ 200 mg/m² (either as 100 mg/m² IV every 3 weeks for 3 cycles or 40 mg/m² IV weekly with concurrent radiation); vandidates for high-dose cisplatin should be ECOG PS 0-1 with minimal comorbidities, as toxicities may be anticipated (i.e. nephrotoxicity, neutropenia, nausea/vomiting, etc.); if not cisplatin-eligible, prescribe carboplatin-fluorouracil or carboplatin-paclitaxel
- d If Platinum Ineligible prescribe cetuximab







#### <u>Head and Neck Cancer – Oropharynx HPV Positive or Negative T1-2, N2-3 and T3-4, N0-3</u>





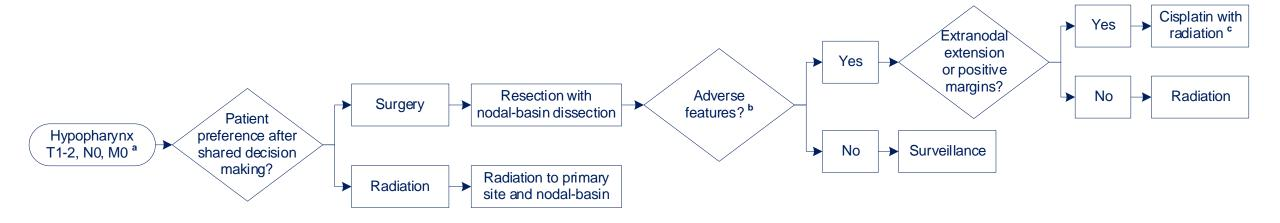




<sup>&</sup>lt;sup>a</sup> Pathway Takes Into Consideration the difference in staging between HPV negative and positive disease

b Plan for Total Cisplatin dose ≥ 200 mg/m² (either as 100 mg/m² IV every 3 weeks for 3 cycles or 40 mg/m² IV weekly with concurrent radiation); candidates for high-dose cisplatin should be ECOG PS 0-1 with minimal comorbidities, as toxicities may be anticipated (i.e. nephrotoxicity, neutropenia, nausea/vomiting, etc.); if not cisplatin-eligible, prescribe carboplatin-fluorouracil or carboplatin-paclitaxel

### <u>Head and Neck Cancer – Hypopharynx T1-2, N0, M0</u>



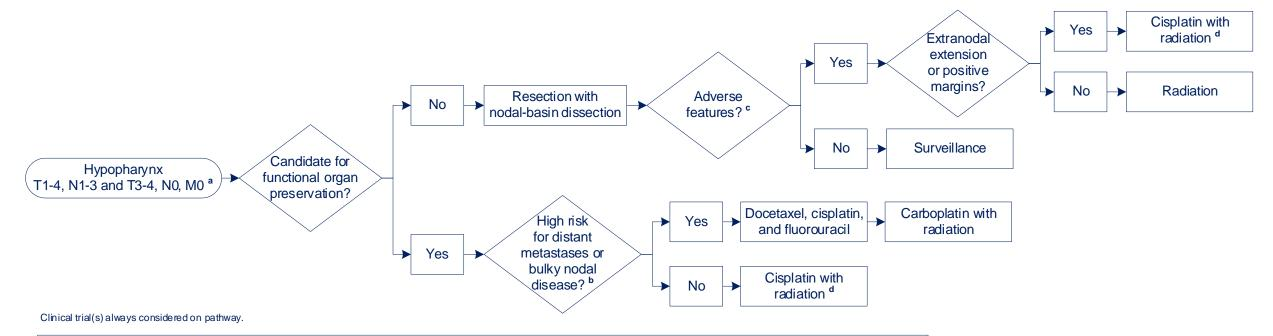
- <sup>a</sup> Evaluate Need for Support regarding tobacco use/smoking cessation, dental health, nutrition, audiology, speech/swallowing
- b Adverse Features Include extranodal extension, positive margins, close margins, pT3 or pT4 primary, pN2 or pN3 nodal disease, nodal disease in levels IV or V, perineural invasion, perivascular/vascular invasion, or lymphatic invasion
- <sup>c</sup> Plan for Total Cisplatin dose ≥ 200 mg/m² (either as 100 mg/m² IV every 3 weeks for 3 cycles or 40 mg/m² IV weekly with concurrent radiation); candidates for high-dose cisplatin should be ECOG PS 0-1 with minimal comorbidities, as toxicities may be anticipated (i.e. nephrotoxicity, neutropenia, nausea/vomiting, etc.); if not cisplatin-eligible, prescribe carboplatin-fluorouracil or carboplatin-paclitaxel.







#### Head and Neck Cancer – Hypopharynx T1-4, N1-3 and T3-4, N0, M0



<sup>a</sup> Evaluate Need for Support regarding tobacco use/smoking cessation, dental health, nutrition, audiology, speech/swallowing

- <sup>c</sup> Adverse Features Include extranodal extension, positive margins, close margins, pT3 or pT4 primary, pN2 or pN3 nodal disease, nodal disease in levels IV or V, perineural invasion, perivascular/vascular invasion, or lymphatic invasion
- d Plan for Total Cisplatin dose ≥ 200 mg/m² (either as 100 mg/m² IV every 3 weeks for 3 cycles or 40 mg/m² IV weekly with concurrent radiation); candidates for high-dose cisplatin should be ECOG PS 0-1 with minimal comorbidities, as toxicities may be anticipated (i.e. nephrotoxicity, neutropenia, nausea/vomiting, etc.); if not cisplatin-eligible, prescribe carboplatin-fluorouracil or carboplatin-paclitaxel

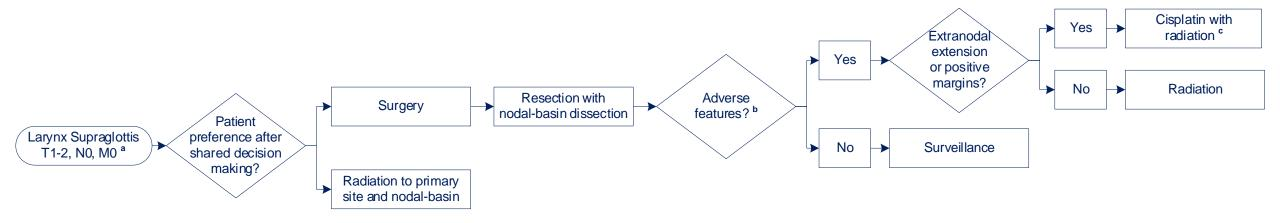






b Bulky Nodal Disease includes N2, N3

#### <u>Head and Neck Cancer – Larynx Supraglottis T1-2, N0, M0</u>



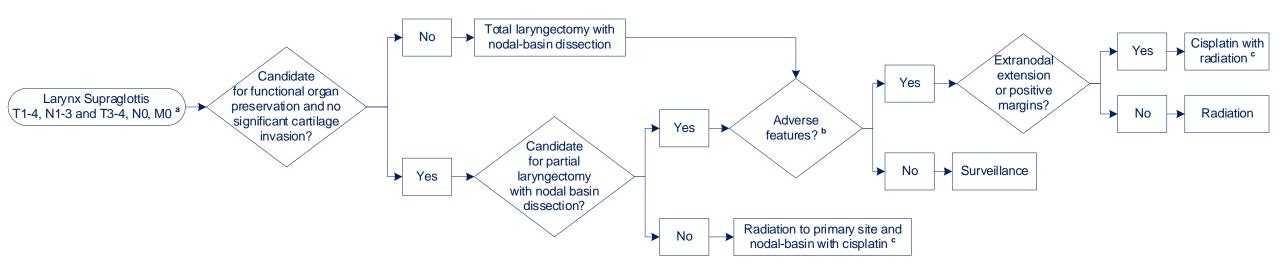
- <sup>a</sup> Evaluate Need for Support regarding tobacco use/smoking cessation, dental health, nutrition, audiology, speech/swallowing
- <sup>b</sup> Adverse Features Include extranodal extension, positive margins, close margins, pT3 or pT4 primary, pN2 or pN3 nodal disease, nodal disease in levels IV or V, perineural invasion, perivascular/vascular invasion, or lymphatic invasion
- <sup>c</sup> Plan for Total Cisplatin dose  $\ge 200 \text{ mg/m}^2$  (either as 100 mg/m² IV every 3 weeks for 3 cycles or 40 mg/m² IV weekly with concurrent radiation); candidates for high-dose cisplatin should be ECOG PS 0-1 with minimal comorbidities, as toxicities may be anticipated (i.e. nephrotoxicity, neutropenia, nausea/vomiting, etc.); **if not cisplatin-eligible**, prescribe carboplatin-fluorouracil or carboplatin-paclitaxel







#### <u>Head and Neck Cancer – Larynx Supraglottis T1-4, N1-3 and T3-4, N0, M0</u>



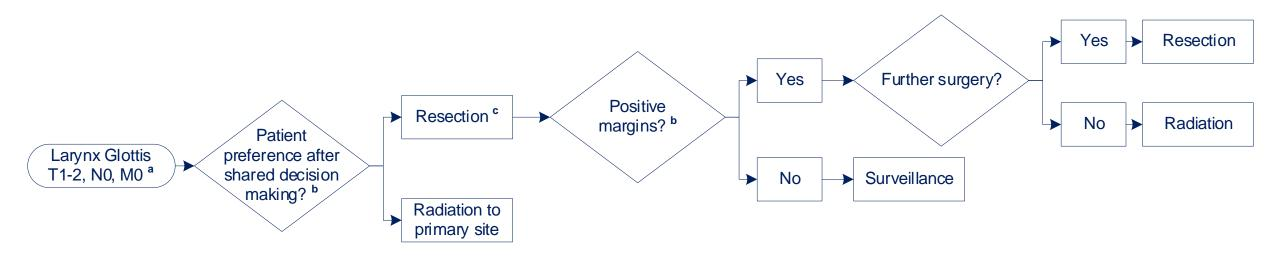
- <sup>a</sup> Evaluate Need for Support regarding tobacco use/smoking cessation, dental health, nutrition, audiology, speech/swallowing
- <sup>b</sup> Adverse Features Include extranodal extension, positive margins, close margins, pT3 or pT4 primary, pN2 or pN3 nodal disease, nodal disease in levels IV or V, perineural invasion, perivascular/vascular invasion, or lymphatic invasion
- <sup>c</sup> Plan for Total Cisplatin dose ≥ 200 mg/m² (either as 100 mg/m² IV every 3 weeks for 3 cycles or 40 mg/m² IV weekly with concurrent radiation); candidates for high-dose cisplatin should be ECOG PS 0-1 with minimal comorbidities, as toxicities may be anticipated (i.e. nephrotoxicity, neutropenia, nausea/vomiting, etc.); if not cisplatin-eligible, prescribe carboplatin-fluorouracil or carboplatin-paclitaxel







## **Head and Neck Cancer – Larynx Glottis T1-2, N0, M0**



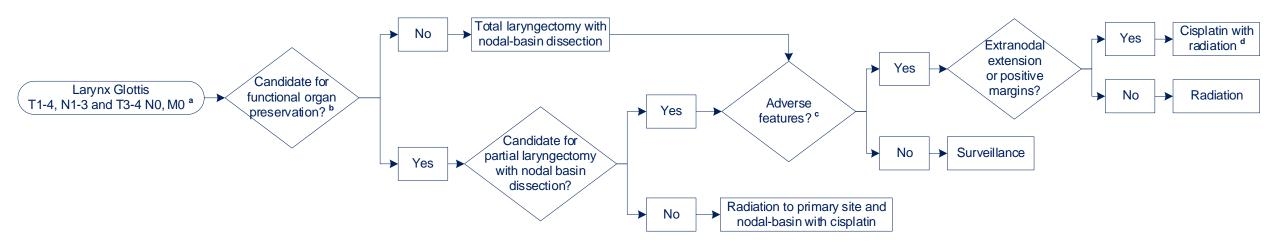
- <sup>a</sup> Evaluate Need for Support regarding tobacco use/smoking cessation, dental health, nutrition, audiology, speech/swallowing
- <sup>b</sup> Consider voice quality, swallowing function, and ability to adhere to radiation protocols
- <sup>c</sup> Surgical Options Include cold steel versus laser







#### <u>Head and Neck Cancer – Larynx Glottis T1-4, N1-3 and T3-4, N0, M0</u>



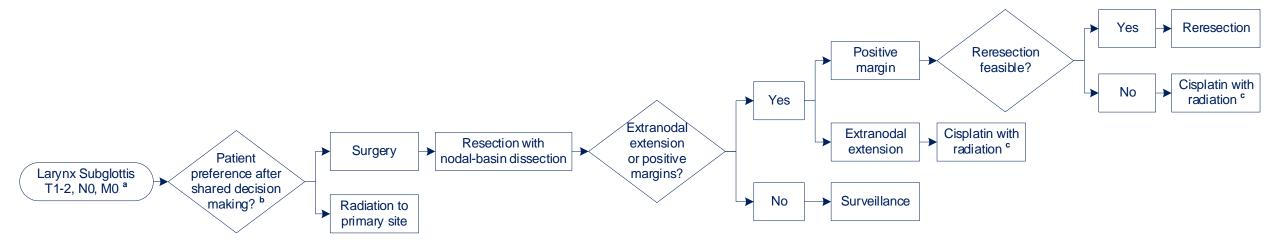
- <sup>a</sup> Evaluate Need for Support regarding tobacco use/smoking cessation, dental health, nutrition, audiology, speech/swallowing
- <sup>b</sup> If Patient T4 with obvious cartilage invasion, laryngectomy with nodal basis dissection is preferred
- <sup>c</sup> Adverse Features Include extranodal extension, positive margins, close margins, pT3 or pT4 primary, pN2 or pN3 nodal disease, nodal disease in levels IV or V, perineural invasion, perivascular/vascular invasion, or lymphatic invasion
- d Plan for Total Cisplatin dose ≥ 200 mg/m² (either as 100 mg/m² IV every 3 weeks for 3 cycles or 40 mg/m² IV weekly with concurrent radiation); candidates for high-dose cisplatin should be ECOG PS 0-1 with minimal comorbidities, as toxicities may be anticipated (i.e. nephrotoxicity, neutropenia, nausea/vomiting, etc.); if not cisplatin-eliqible, prescribe carboplatin-fluorouracil or carboplatin-paclitaxel







## Head and Neck Cancer – Larynx Subglottis T1-2, N0, M0



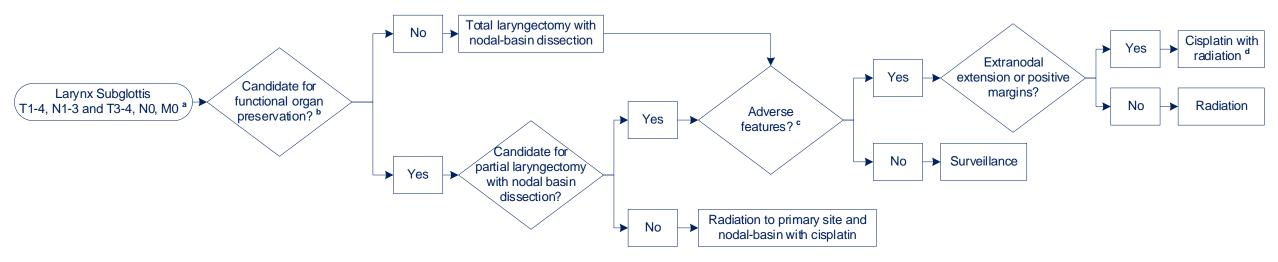
- <sup>a</sup> Evaluate Need for Support tobacco use/smoking cessation, dental health, nutrition, audiology, speech/swallowing
- b Patient Preference and Positive Margins: consider voice quality, swallowing function, ability to adhere to radiation protocols, and patient preference
- <sup>c</sup> Plan for Total Cisplatin dose ≥ 200 mg/m² (either as 100 mg/m² IV every 3 weeks for 3 cycles or 40 mg/m² IV weekly with concurrent radiation); candidates for high-dose cisplatin should be ECOG PS 0-1 with minimal comorbidities, as toxicities may be anticipated (i.e. nephrotoxicity, neutropenia, nausea/vomiting, etc.); if not cisplatin-eligible, prescribe carboplatin-fluorouracil or carboplatin-paclitaxel







#### <u>Head and Neck Cancer – Larynx Subglottis T1-4, N1-3 and T3-4, N0, M0</u>









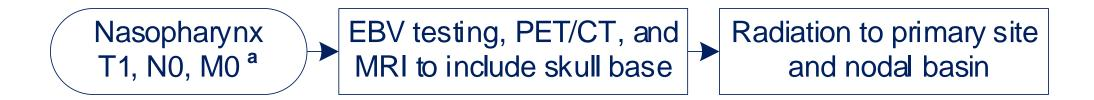
<sup>&</sup>lt;sup>a</sup> Evaluate Need for Support regarding tobacco use/smoking cessation, dental health, nutrition, audiology, speech/swallowing

<sup>&</sup>lt;sup>b</sup> Consider Consultation with thoracic surgery

<sup>&</sup>lt;sup>c</sup> Adverse Features Include extranodal extension, positive margins, close margins, pT3 or pT4 primary, pN2 or pN3 nodal disease, nodal disease in levels IV or V, perineural invasion, perivascular/vascular invasion, or lymphatic invasion

<sup>&</sup>lt;sup>d</sup> Plan for Total Cisplatin dose ≥ 200 mg/m² (either as 100 mg/m² IV every 3 weeks for 3 cycles or 40 mg/m² IV weekly with concurrent radiation); candidates for high-dose cisplatin should be ECOG PS 0-1 with minimal comorbidities, as toxicities may be anticipated (i.e. nephrotoxicity, neutropenia, nausea/vomiting, etc.); if not cisplatin-eligible, prescribe carboplatin-fluorouracil or carboplatin-paditaxel

### <u>Head and Neck Cancer – Nasopharynx T1, N0, M0</u>



Clinical trial(s) always considered on pathway.

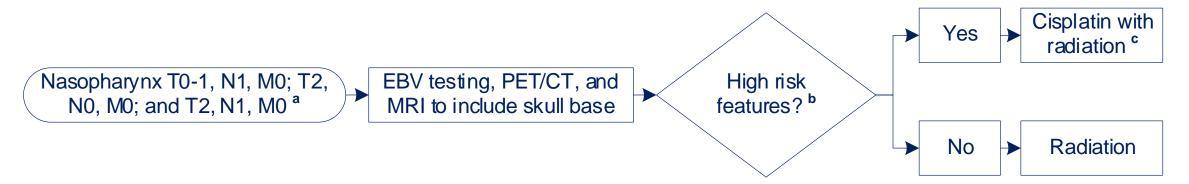
<sup>a</sup> Evaluate Need for Support regarding tobacco use/smoking cessation, dental health, nutrition, audiology, speech/swallowing







#### <u>Head and Neck Cancer – Nasopharynx T0-1, N1, M0; T2, N0, M0; and T2, N1, M0</u>







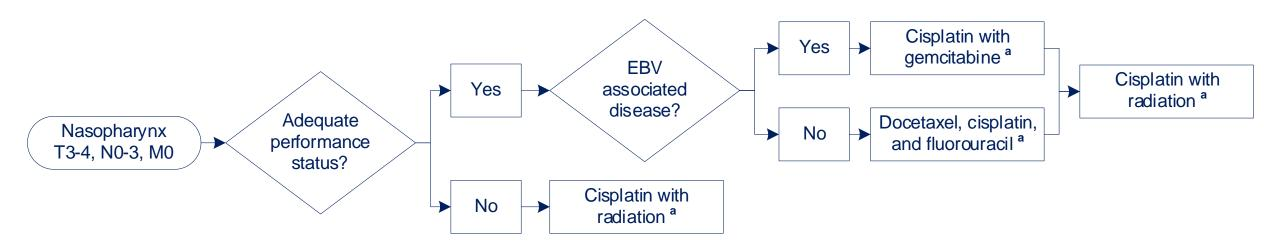


<sup>&</sup>lt;sup>a</sup> Evaluate Need for Support regarding tobacco use/smoking cessation, dental health, nutrition, audiology, speech/swallowing

<sup>&</sup>lt;sup>b</sup> High Risk Features include bulky disease and elevated EBV titers

<sup>&</sup>lt;sup>c</sup> Plan for Total Cisplatin dose ≥ 200 mg/m² (either as 100 mg/m² IV every 3 weeks for 3 cycles or 40 mg/m² IV weekly with concurrent radiation); candidates for high-dose cisplatin should be ECOG PS 0-1 with minimal comorbidities, as toxicities may be anticipated (i.e. nephrotoxicity, neutropenia, nausea/vomiting, etc.); if not cisplatin-eligible, prescribe carboplatin-fluorouracil or carboplatin-paclitaxel

#### <u>Head and Neck Cancer – Nasopharynx T3-4, N0-3, M0</u>



Clinical trial(s) always considered on pathway.

<sup>a</sup> Plan for Total Cisplatin dose ≥ 200 mg/m² (either as 100 mg/m² IV every 3 weeks for 3 cycles or 40 mg/m² IV weekly with concurrent radiation); candidates for high-dose cisplatin should be ECOG PS 0-1 with minimal comorbidities, as toxicities may be anticipated (i.e. nephrotoxicity, neutropenia, nausea/vomiting, etc.); if not cisplatin-eligible, prescribe carboplatin-fluorouracil or carboplatin-paclitaxel

**EBV** Epstein-Barr Virus







#### <u>Head and Neck Cancer – Nasopharynx Metastatic or Recurrent Disease</u>

Nasopharynx
Metastatic or Recurrent Disease

Cisplatin with gemcitabine with immune checkpoint inhibitor a b

Clinical trial(s) always considered on pathway.

<sup>a</sup> Plan for Total Cisplatin dose ≥ 200 mg/m² (either as 100 mg/m² IV every 3 weeks for 3 cycles or 40 mg/m² IV weekly with concurrent radiation); candidates for high-dose cisplatin should be ECOG PS 0-1 with minimal comorbidities, as toxicities may be anticipated (i.e. nephrotoxicity, neutropenia, nausea/vomiting, etc.); if not cisplatin-eligible, prescribe carboplatin-fluorouracil or carboplatin-paclitaxel

b Immune Checkpoint Inhibitor toripalimab is preferred if available







#### **Head and Neck Cancer – Local or Regional Recurrent Disease**

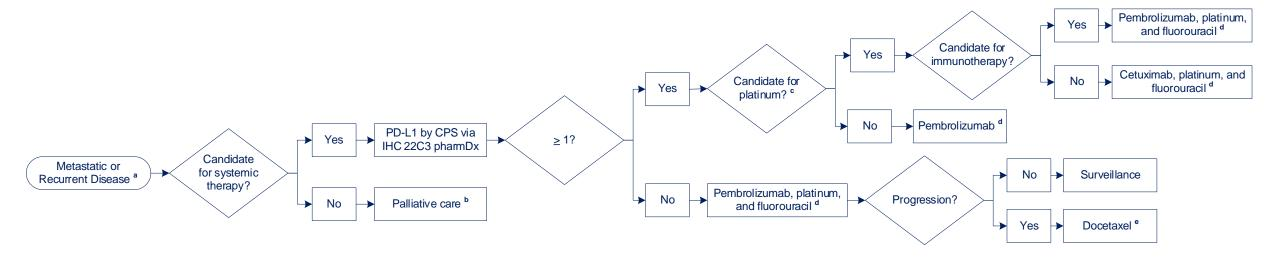








#### **Head and Neck Cancer – Metastatic or Recurrent Disease**



Clinical trial(s) always considered on pathway.

- <sup>a</sup> Patient Ineligible for localized therapies
- <sup>b</sup> Palliative Care consider palliative radiation
- <sup>c</sup> Candidacy based on platinum toxicities such as adequate cell counts, severe neuropathy, hearing loss/tinnitus, renal failure toxicity, and/or need for rapid cytoreduction
- Pembrolizumab, duration maximum of two years
- e If Docetaxel Ineligible, prescribe cetuximab

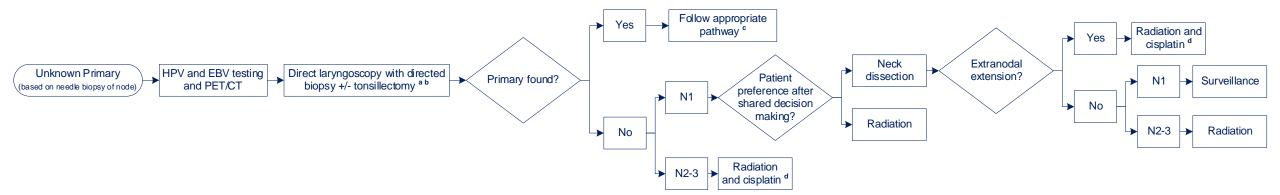
**CPS** Combined Positive Score







### <u>Head and Neck Cancer – Unknown Primary</u>









<sup>&</sup>lt;sup>a</sup> Directed Biopsy of bilateral base of tongue, lingual tonsils, palatine tonsils; if Level 5 node positive, include nasopharynx

<sup>&</sup>lt;sup>b</sup> Tonsillectomy should be considered unless patient has very small, soft palatine tonsils

<sup>&</sup>lt;sup>c</sup> Appropriate Pathway if HPV positive follow oropharynx pathway; if EBV positive follow the nasopharynx pathway

d Plan for Total Cisplatin dose ≥ 200 mg/m² (either as 100 mg/m² IV every 3 weeks for 3 cycles or 40 mg/m² IV weekly with concurrent radiation); candidates for high-dose cisplatin should be ECOG PS 0-1 with minimal comorbidities, as toxicities may be anticipated (i.e. nephrotoxicity, neutropenia, nausea/vomiting, etc.); if not cisplatin-eligible, prescribe carboplatin-fluorouracil or carboplatin-paclitaxel

## **Head and Neck Cancer – Molecular Testing Table**

Eligibility	Test Category	Test Type	Recommended Vendors	NPOP Coverage	Specimen Type
Oropharyngeal, Localized	IHC	P16 IHC (for HPV status)	Local VA or locally contracted vendor	No	Tumor Tissue
Nasopharyngeal Carcinoma, Localized	In-situ hybridization (ISH)	ISH for EBV-encoded RNA (EBER)	Local VA or locally contracted vendor	No	Tumor Tissue
	IHC	IHC for LMP1	Local VA or locally contracted vendor	No	Tumor Tissue
Unknown Primary, Localized	In-situ hybridization (ISH)	ISH for EBV-encoded RNA (EBER)	Local VA or locally contracted vendor	No	Tumor Tissue
	IHC	IHC for LMP1	Local VA or locally contracted vendor	No	Tumor Tissue
	IHC	P16 IHC (for HPV status)	Local VA or locally contracted vendor	No	Tumor Tissue
Any Metastatic or Recurrent	IHC	PD-L1 clone 22C3 with CPS	Local VA or locally contracted vendor	No	Tumor Tissue







## **Questions?**

Contact VHAOncologyPathways@va.gov





